

24-Aug-2022

NetApp, Inc. (NTAP)

Q1 2023 Earnings Call

CORPORATE PARTICIPANTS

Kris Newton

Vice President-Investor Relations, NetApp, Inc.

George Kurian

Chief Executive Officer & Director, NetApp, Inc.

Michael J. Berry

Chief Financial Officer & Executive Vice President, NetApp, Inc.

OTHER PARTICIPANTS

Jim Suva

Analyst, Citigroup Global Markets, Inc.

Meta A. Marshall

Analyst, Morgan Stanley & Co. LLC

Shannon Cross

Analyst, Credit Suisse Securities Research

Sidney Ho

Analyst, Deutsche Bank Securities, Inc.

David Vogt

Analyst, UBS Securities LLC

Rod Hall

Analyst, Goldman Sachs & Co. LLC

Amit Daryanani

Analyst, Evercore ISI

Matthew John Sheerin

Analyst, Stifel, Nicolaus & Co., Inc.

Angela Jin

Analyst, JPMorgan Securities LLC

Mehdi Hosseini

Analyst, Susquehanna Financial Group LLLP

Krish Sankar

Analyst, Cowen & Co. LLC

Victor Chiu

Analyst, Raymond James & Associates, Inc.

Nehal Chokshi

Analyst, Northland Securities, Inc.

Steven B. Fox

Analyst, Fox Advisors LLC

George Wang

Analyst, Barclays Investment Bank

Wamsi Mohan

Analyst, BofA Securities, Inc.

Jason Ader

Analyst, William Blair & Co. LLC



MANAGEMENT DISCUSSION SECTION

Operator: Good afternoon, ladies and gentlemen, and welcome to the NetApp First Quarter Fiscal Year 2023 Earnings Call. At this time, all participants will be in a listen-only mode. Later, we will conduct a question-and-answer session and instructions will be given at that time.

I would now like to turn the conference over to Kris Newton, Vice President and Investor Relations. Please, go ahead.

Kris Newton

Vice President-Investor Relations, NetApp, Inc.

Thank you for joining us. With me today are our CEO, George Kurian; and CFO, Mike Berry. This call is being webcast live and will be available for replay on our website at netapp.com.

During today's call, we will make forward-looking statements and projections with respect to our financial outlook and future prospects, such as our guidance for second quarter and fiscal year 2023, our expectations regarding future revenue, profitability and shareholder returns, our resilience and opportunity for future growth in the turbulent macroeconomic environment, our ability to drive continued growth in both our Hybrid Cloud and Public Cloud segments, our ability to invest in areas of high return while managing supply chain constraints and maintaining disciplined operational management, all of which involve risk and uncertainty.

We disclaim any obligation to update our forward-looking statements and projections. Actual results may differ materially for a variety of reasons, including macroeconomic and market conditions such as the continuing impact and uneven recovery of the COVID-19 pandemic, including the resulting supply chain disruptions and the IT capital spending environment, as well as our ability to keep pace with the rapid industry, technological and market trends and changes in the markets in which we operate, execute our data fabric strategy and introduce and gain market acceptance for our products and services, and generate greater cash flow.

Please also refer to the documents we file from time to time with the SEC and available on our website, specifically our most recent Form 10-K, including in the Management's Discussion and Analysis of Financial Condition and Results of Operations and Risk Factors sections.

During the call, all financial measures presented will be non-GAAP unless otherwise indicated. Reconciliations of GAAP to non-GAAP estimates are posted on our website.

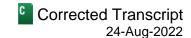
I'll now turn the call over to George.

George Kurian

Chief Executive Officer & Director, NetApp, Inc.

Thanks, Kris. Welcome, everyone. Thank you for joining us this afternoon. We delivered a great start to the year, with company all-time Q1 highs for billings, revenue, gross margin dollars, operating income and EPS, fueled by broad-based demand across our portfolio and geographies. Achieving record results in the face of ongoing macroeconomic uncertainty, decades-high inflation and supply constraints underscores our disciplined operational management.





As organizations accelerate their data-driven digital and cloud transformations, our relevance grows. We are helping customers navigate disruption with a modern approach to hybrid multi-cloud infrastructure and data management. Our opportunity is defined by the complexities created by rapid data and cloud growth, multi-cloud management and the adoption of next-generation technologies such as AI, Kubernetes and modern databases.

The urgency to address these priorities increased with the COVID pandemic, and is further driven by the turbulent macro economy. Customers are searching for ways to reduce costs, improve flexibility, increase automation and accelerate application delivery in the public cloud, in their own data centers, and in hybrid cloud environments. Our role in helping organizations achieve these transformation goals underpins our strategy and confidence in future growth.

Let me share with you a couple of examples how data intensive applications like AI drive demand for both our Public Cloud and Hybrid Cloud solutions. A global e-commerce company chose ONTAP AI for several AI workloads, including natural language processing, recommendation engines, and deep learning. Our ultra-high-performance storage, close partnership with NVIDIA and tight application integration were key to the win and the customer has realized better performance and reliability while reducing its operating costs and data center footprint.

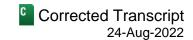
A Fortune 500 hyperscaler is adopting a hybrid cloud strategy to augment existing on-premises AI/ML workloads. It chose Azure NetApp Files to accelerate AI research and development on cutting-edge machine learning, training workloads for its AI business unit. The initial footprint consists of nearly one petabyte of Azure NetApp Files storage with plenty of opportunity for continued growth. Our AI solutions remove data processing bottlenecks at the edge, core, and cloud to enable more efficient data collection, accelerated AI workloads, faster time to insight, and smoother cloud integration.

Now, let's turn to our Public Cloud segment performance for the quarter. In Q1, we continued to see strong demand for our Public Cloud services. Public Cloud ARR grew 73% year-over-year, exiting Q1 at \$584 million. Public Cloud segment revenue grew 67% from Q1 a year ago to \$132 million and dollar-based net revenue retention rate of 151% remains healthy. We continue to expand our Public Cloud customer base, the penetration into our Hybrid Cloud installed base, and the percentage of customers using multiple of our Public Cloud services.

Storage services constitute approximately 60% of our Public Cloud ARR. We see significant opportunity for continued growth in this part of our business as we help customers migrate or deploy data-intensive, demanding storage workloads to the cloud. Early in Q1, AWS announced that FSx for NetApp ONTAP is SAP-certified. SAP certification for Azure NetApp Files has helped drive large, business-critical deployments on that service and we are excited about the potential to see similar workloads deployed on FSx for ONTAP.

We recently announced that NetApp is the only cloud storage service provider certified and supported for use as an external data store for VMware Cloud environments, further expanding the opportunity for our public cloud storage services. We've long been known for the high levels of enterprise-grade data services we bring to onpremises VMware environments and now, we can bring those same benefits to VMware workloads running in the major public clouds.

As we discussed on last quarter's call, we made organizational changes to increase focus on renewal and expansion motions and refined our go-to-market execution to better address the cloud operations opportunity. These actions are starting to deliver results. In Q1, Spot bounced back, returning to its prior growth trajectory. Cloud Insights stabilized but remains a work in progress as we continue to optimize our sales and customer success motions.



We delivered a substantial amount of innovation in our cloud operations portfolio with announcements of general availability of Spot Security, Spot PC, and Ocean for Apache Spark, providing a fully managed serverless infrastructure for Apache Spark, on Google Cloud. We also completed the acquisition of Instaclustr, a leading provider of fully managed open-source database, pipeline, and workflow applications.

We can now combine the Spot capabilities of continuous infrastructure optimization, automation, monitoring, and security with expertise in deploying and operating fully managed open-source applications to help our customers focus on their business goals, building and releasing leading-edge applications at speed.

Onto our Hybrid Cloud segment. In Q1, Hybrid Cloud revenue grew 6% year-over-year, driven by solid product revenue growth of 8%. All-flash array annualized revenue run rate grew 7% year-over-year to \$3 billion. All-flash penetration of our installed base grew to 32% of installed systems.

FAS hybrid arrays again posted strong unit growth. The breadth of our storage systems portfolio enables us to address a broad range of customer business, technical and economic requirements. Under a single, unified management environment, we offer high-performance all-flash arrays for mission-critical, performance-sensitive deployments, QLC-based all-flash arrays for capacity-oriented applications, and hybrid flash arrays for pricesensitive workloads.

Despite the uncertain macro, the enterprise spending environment has remained steady, driven by priority investments in digital and cloud transformations. Organizations around the globe want to learn how NetApp can increase the performance and reliability of these transformational projects, while helping reduce cost, risk, and complexity.

Our ability to address a broad range of customer problems, while also optimizing cloud and IT investments makes NetApp more resilient to a potential further slowdown than many of our peers.

Just as our customers are looking to save while transforming, we, too, must be agile in our response to the dynamic macro. We will continue to invest into areas of high return to drive growth, while at the same time moderating spending elsewhere.

In closing, we delivered a great quarter, kicking off a strong start to FY 2023. Customer priorities are increasingly aligned, with the solutions that we uniquely provide. You are seeing evidence of that in the strong growth of our revenues, billings, and profitability. I am proud of the NetApp team's focus, execution and disciplined operational management in navigating this dynamic environment.

I'll now turn the call over to Mike to walk through the details of our outstanding Q1.

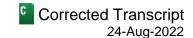
Michael J. Berry

Chief Financial Officer & Executive Vice President, NetApp, Inc.

Thank you, George. Good afternoon, everyone, and thank you for joining us. Before we go through the financial details, I think it would be valuable to walk you through the key themes for today's discussion.

Number one, as George highlighted, we had an outstanding Q1 in a dynamic environment with all-time Q1 company highs for billings, revenue, gross profit dollars, operating income and EPS, despite an uncertain macro and unprecedented FX headwinds.

Q1 2023 Earnings Call



Number two, our Public Cloud business had an outstanding quarter, with excellent performance by our Cloud Volumes service offerings from AWS, Azure and Google Cloud, which collectively grew ARR over 100% yearover-year. We also saw improved execution in our CloudOps portfolio.

Number three, as George mentioned, we continue to see healthy customer engagement and demand trends. Like everyone on this call, we are mindful of the complexity in both the macro backdrop and supply chain. We will remain extremely disciplined in running our business, while continuing to invest in our key strategic initiatives.

And number four, we are reaffirming our full year guidance for revenue, margins, EPS, free cash flow and Public Cloud ARR, even when factoring in a 3- to 4-point revenue headwind from FX versus the 2-point FX headwind contemplated in our guide provided last quarter.

Now to the details. As a reminder, I'll be referring to non-GAAP numbers unless otherwise noted. In Q1, despite elevated freight and logistical expense, significant component cost premiums and unprecedented FX headwinds, we delivered solid revenue with both operating margin and EPS coming in above the high end of guidance.

Strong execution yielded Q1 billings of \$1.56 billion, up 13% year-over-year. Revenue came in at \$1.59 billion, up 9% year-over-year. Adjusting for the 4-point headwind from FX, billings and revenue would have been up 18% and 13% year-over-year, respectively.

Our solid Q1 results were driven by broad-based demand across our portfolio and geographies. Our Cloud portfolio continues to positively impact the overall growth profile of NetApp, delivering 3.5 of the 9 points in revenue growth.

Hybrid Cloud segment revenue of \$1.46 billion was up 6% year-over-year. Within Hybrid Cloud, we delivered product revenue growth for the sixth consecutive quarter and expect this momentum to continue as we go through fiscal 2023.

Product revenue of \$786 million increased 8% year-over-year. Consistent with growth in fiscal 2022, software product revenue of \$476 million increased 15% year-over-year, driven by the value of our ONTAP software and data services.

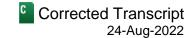
Total Q1 recurring support revenue of \$598 million increased 3% year-over-year, highlighting the health of our installed base. Public Cloud ARR exited Q1 at \$584 million, up 73% year-over-year, driven by strength in cloud storage services, led by Azure NetApp Files, AWS FSx for ONTAP and Google CVS.

Public Cloud revenue recognized in the quarter was \$132 million, up 67% year-over-year and 10% sequentially. Recurring support and Public Cloud revenue of \$730 million was up 11% year-over-year, constituting 46% of total revenue, a new record for NetApp.

We ended Q1 with \$4.2 billion in deferred revenue, an increase of 7% year-over-year. Q1 marks the 18th consecutive quarter of year-over-year deferred revenue growth, which is the best leading indicator for recurring revenue growth. Total gross margin was 67%, in line with our guidance.

Total Hybrid Cloud gross margin was 66% in Q1. Within our Hybrid Cloud segment, product gross margin was 50%, including a 2-point year-over-year headwind from FX. Our growing recurring support business continues to be very profitable, with gross margin of 93%.

Q1 2023 Earnings Call



Public Cloud gross margin of 70% was again accretive to the corporate average. The sequential increase in Public Cloud gross margin was driven by improving software mix within our Public Cloud business. We remain confident in our long-term Public Cloud gross margin goal of 75% to 80%, as we continue to scale the business, and an increasing percentage of our Public Cloud revenue is driven by cloud and software solution.

Q1 highlighted the strong leverage in our operating model, with operating margin of 23%, despite the ongoing supply chain and currency headwinds. EPS of \$1.20 came in nicely ahead of guidance.

Cash flow from operations was \$281 million and free cash flow was \$216 million. During Q1, we had strong cash collections, while we continued to invest in inventory that included paying substantial premiums for constrained trailing-edge analog parts. This purchasing strategy allowed us to meet as much customer demand as possible, but was clearly a headwind to cash flow and gross margins.

We are seeing early signs of relief in supply availability. The timing of a full supply recovery remains uncertain, however, as our inventory levels start to normalize, it will be a tailwind to free cash flow as we go through fiscal 2023.

During Q1, we repurchased \$350 million in stock and paid out \$110 million in cash dividends. In total, we returned \$460 million to shareholders, representing 213% of free cash flow. We closed Q1 with \$3.4 billion in cash and short-term investment (sic) [cash, cash equivalents and investments].

Now to guidance. We are reaffirming our fiscal 2023 guidance. Our revenue guide of 6% to 8% growth year-overyear now includes 3 to 4 points of FX headwind versus the 2-point headwind assumed in our original guidance provided last quarter. We will continue to grow and invest in our Public Cloud business and expect to exit fiscal 2023 with Public Cloud ARR of \$780 to \$820 million. At the ARR midpoint, we expect our Public Cloud segment to drive 4 points of total company revenue growth.


In fiscal 2023, we expect gross margin to range between 66% and 67%, as elevated component costs and logistical expenses from supply constraints continue to weigh on product margins. Adding to these product cost overhangs is an additional 1 point from incremental FX headwinds. As you know, the vast majority of our bill of materials is procured in US dollars.

We are cautiously optimistic that supply constraints will ease further in the second half of our fiscal year, reducing our dependence on procuring parts at significant premiums. We should also start to see a benefit from declining prices for our hardware components. While the timing is uncertain, we remain confident that our structural product margins will normalize back to the mid-50s in the fullness of time.

Despite the incremental currency headwinds, we remain committed to driving operating margin of 23% to 24% and EPS of \$5.40 to \$5.60 for the full year. Like all of you, we are closely monitoring the demand signals and broader macro trends.

As George noted, customer engagement and demand remain healthy, however, given the fluidity of the environment, we will continue to be appropriately measured in our outlook and extremely disciplined with our spending envelope. We continue to expect to generate greater than \$1.4 billion in operating cash flow and \$1.1 billion in free cash flow for the full year.

Now to Q2 guidance. We expect Q2 net revenues to range between \$1.595 billion and \$1.745 billion, which at the midpoint implies a 7% increase year-over-year, including 4 points of currency headwinds. We expect consolidated



gross margin to range between 66% and 67%, and operating margin to be approximately 23%. We anticipate our tax rate to be between 21% to 22%. And we expect earnings per share for Q2 to range between \$1.28 and \$1.38 per share. Assumed in our Q2 guidance is net interest expense of \$5 million and a share count of approximately 223 million.

In closing, I want to thank the entire NetApp team for the outstanding execution in Q1. As a result, the year is off to a strong start.

I'll now hand it back to Kris to open the call for Q&A. Kris?

Kris Newton

Vice President-Investor Relations, NetApp, Inc.

Thanks, Mike. Operator, let's begin the Q&A.

QUESTION AND ANSWER SECTION

Operator: Thank you. We will now begin the question-and-answer session. [Operator Instructions] And the first question will come from Jim Suva with Citigroup. Please, go ahead.

Jim Suva

Analyst, Citigroup Global Markets, Inc.

Thank you very much. And wow, congratulations to you and your team. Great results. My question to you is, look, the past 2, 2.5 years had been very challenging with COVID. And it appears that NetApp has stepped it up by going the extra distance to procuring the shortages of parts, paying premiums and delivering to the customers. Does this set you up with relationships and customer expectations and even deeper, longer visibility and opportunities? I'm just kind of wondering, because it seems like you walked down this aisle of going way beyond just what a normal agreement would be. And it seems like things are even deeper now in a positive way. Thank you.


George Kurian

Chief Executive Officer & Director, NetApp, Inc.

Thank you, Jim. I think, first of all, we continue to see demand ahead of supply. We had a broad-based book of business in Q1 with healthy demand trends, and we're doing everything we can to meet customer expectations by procuring parts in as many ways as we can. We think that, that helps us to be able to deliver on the promises that we make to customers.

I think equally importantly, we broaden the range of capabilities that we bring to customers, particularly with our cloud offerings, our cloud storage and our cloud operations portfolio that now address a vast range of both digital and cloud transformations.

And so the combination of meeting expectations for the day-to-day business, as well as being part of their goforward transformation, allowing them to kind of make their businesses a lot more digital and cloud capable, is helping us broaden our exposure to new buyers and customers and deepen relationships within existing buyers, as well as net new buyers. So I'm excited about what the year ahead holds for us.



Kris Newton

Vice President-Investor Relations, NetApp, Inc.

Thanks, Jim. Next question, please.

Operator: The next question will come from Meta Marshall with Morgan Stanley. Please go ahead.

Meta A. Marshall

Analyst, Morgan Stanley & Co. LLC

Great. Thanks. A couple of questions for me. Just on the outlook and saying that you're kind of observing signs for macro conditions, just any sense of, in your conversations, kind of any change in tone or what you would be looking for to kind of detect whether you were seeing any of that macro impact?

And then maybe second question, just whether there's any benefit that you're seeing from memory prices kind of coming down that maybe offset some of the higher componentry costs that you're seeing elsewhere? Thanks.

George Kurian

Chief Executive Officer & Director, NetApp, Inc.

Good afternoon, Meta. Thanks for the question. I think, first of all, we have a broad book of business across geographies, customer segments, vertical industries. And so, we monitor the discussions going on with our field teams and customers about their intent to purchase, the project that they want to do with us.

So I think, clearly, we continue to see healthy investment in the transformational projects. I think that we are fortunate, given the work we've done in the cloud business, to be able to participate in those projects in a truly unique way, whether they are in modernizing data centers or migrating them to cloud.

I think that we continue to see new application deployments and business process transformations continue to take priority in customer budgets. In public sector, we saw the late start to public sector spending now start to create opportunity for us to participate, particularly with agencies that were generally closed to doing business during COVID, some of the more defense and security focused agencies that we couldn't really engage with because of the COVID trend.

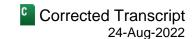
So, overall, a good balanced book of business, priority on the transformational projects, and then really kind of engagement across our customers showing a steady rebound from two years of COVID delays.

Mike, do you want to talk about supply?

Michael J. Berry

Chief Financial Officer & Executive Vice President, NetApp, Inc.

Sure. Thanks, George. Meta, thanks for the question. So, as we talked about on the earnings call last quarter, we did expect and we still do expect the memory prices to be a slight headwind in the first half and then moving to a tailwind in the second half. All the surveys and discussions we've had certainly support that. As you know, we did add a good bit to the inventory after the issue that we saw with SSDs in Q4. So we'll take a little bit of time to work through the P&L. And all of that is in our guidance, by the way, that we do expect to see memory prices become a little bit more of a tailwind in the second half.



Analyst, Morgan Stanley & Co. LLC

Great. Thanks so much.

Kris Newton

Vice President-Investor Relations, NetApp, Inc.

Thanks, Meta. Next question.

Operator: The next question will come from Shannon Cross with Credit Suisse. Please go ahead.

Shannon Cross

Analyst, Credit Suisse Securities Research

Thank you very much for taking my question. I was wondering, as we think about the growth in Public Cloud ARR up 73%, how should we think about the length of the contracts. Has there been any change? Or – I'm trying to think about how quickly that will continue to flow through in terms of cloud growth overall. Just as you talk to your customers in the environment that we're in right now, have you seen any shifts in contract length or timing of when you expect things to be recognized?

And then I was just wondering, from a cost perspective, you mentioned being a little bit more cautious, I guess. I'm just wondering, are you still planning on increasing head count? I mean, how cautious are you thinking when you look at your OpEx? Thank you.

George Kurian

Chief Executive Officer & Director, NetApp, Inc.

Yes. In terms of cloud contracts, we have a broad book of business. We have contracts that are subscription contracts. They're usually a couple of years in duration, so they can move around a bit. And then we have, of course, consumption type contracts, which are the type of agreements that we work on with customers in the kind of first-party cloud services, so a broad range.

I think, overall, we see strong demand for our offerings because they help our customers use the cloud more efficiently. Our storage cloud services are much more efficient than sort of hyperscaler native services, so you can get more performance for less dollars using our capabilities. And then, of course, our cloud operations portfolio directly addressed customer concerns about cloud spending by optimizing their overall usage of compute and storage and network on the Public Cloud.

Mike?

Michael J. Berry

Chief Financial Officer & Executive Vice President, NetApp, Inc.




Yes. And keep in mind, too, as well, Shannon, that ARRs are – is what we expect to recognize during the next 12 months. So, those – that you'll see ARR tie pretty closely to revenue. And then on your head count question, as we talked about, hey, we're going to be very disciplined. We want to continue to invest in the areas that are going to drive growth, specifically around cloud as well as some of our sales head count. We are taking a look just like everybody else at making sure that we reallocate dollars to drive growth, and we'll be very prudent around other additions.



Shannon Cross Analyst, Credit Suisse Securities Research	Q
Thank you.	
Kris Newton Vice President-Investor Relations, NetApp, Inc.	A
Thank you, Shannon. Next question.	
Operator: The next question will come from Sidney Ho with Deutsche Bank. Please	go ahead.
Sidney Ho Analyst, Deutsche Bank Securities, Inc.	Q
Great. Thanks for taking my question. Maybe just to follow-up on the Public Cloud sid have come in better than expected, up [ph] 68% (00:32:31) organically. It looks like the some of the issues being resolved like maybe in the Spot. But why not more positive of Is FX impact in this business? And can you talk about maybe some of the other issues when do you expect them to get resolved? Thanks.	e upside was driven by on the ARR exiting the year?
George Kurian Chief Executive Officer & Director, NetApp, Inc.	A
Listen, we're pleased to the start of the year. I think our cloud storage portfolio is really are in the early innings with Amazon and Google, and there's plenty of opportunity to them. We are doing the work to be able to do so. With regard to the cloud operations good start to the year in the Spot portfolio, which — where we've had new sales leader execution in the product team and in the field organization, and I feel pretty good above	expand our business with portfolio, we've had a really ship, strong disciplined
I think on Cloud Insights, we still have some more work to do, particularly sharpening we attack and the execution on customer success motions in that part of the business the end of the first quarter, if we see more strength at that point, we can talk about the feel really good about reiterating our guidance. It's a strong growth target for the full year, and at the start of the year, we're off to a great start.	s. So we're pleased, we're at e full year guidance. But I
Sidney Ho Analyst, Deutsche Bank Securities, Inc.	Q
Thank you.	
Kris Newton Vice President-Investor Relations, NetApp, Inc. Thank you, Sidney. Next question.	A
Operator: The next question will come from David Vogt with UBS. Please go ahead.	
David Vogt Analyst IIRS Securities IIC	

Q1 2023 Earnings Call



Hey, guys. Thanks again for taking my question. Maybe this is a question for both George and Mike. So when I think about the profitability and the challenges that the industry is facing, it looks like just quickly from our math, that the Hybrid Cloud incremental gross margin might be at the lowest level that we've seen in quite some time, kind of below 20%. And should we — so therefore, if I think about the business going forward, are we at the lowwater mark from product gross margin this quarter given your commentary about supply chain getting better? And should we expect sort of a sequential improvement in product gross margin going forward? Or is there something else under the hood, like are we expecting some sort of Public Cloud gross margin pressure in the back half as well? I'm just trying to triangulate kind of where we are today versus where we might be in three to four quarters from now. Thanks.

Michael J. Berry

Chief Financial Officer & Executive Vice President, NetApp, Inc.

А

Yeah. Hey, David. It's Mike. So great question. So let's go through that. As we talked about on the call last quarter, we did expect and without the incremental impact of FX, it would have been true that we expected product gross margins to be at its lowest in Q4. Q1 came in pretty much as we expected. When we gave the guidance at the midpoint, we're saying, hey, relatively consistent in Q2.

To your point, keep in mind that on a year-over-year basis, we are paying, call it – and we talked about this a couple of calls ago, about \$60 million a quarter for premiums. We expect that to continue in Q2 and then get better as we go through the rest of the year.

In addition to Meta's earlier question, we do expect memory prices to get a little bit better in the second half. Again, all of that is baked into our guidance when we gave our full year number. So all else being equal, no crazy on the supply chain things happening or things that we don't know of at this time. We would expect gross margins to continue to improve as we go throughout the year.

David Vogt

Analyst, UBS Securities LLC

And then maybe can I just follow-up, Mike. So you may be leveraging what Meta had asked before on operating expenses. Was there anything sort of unique in the first quarter? It certainly appeared to us, at least, maybe, there might have been some tight cost controls on your end to keep sales and marketing looks like flat year-over-year and down fairly meaningfully quarter-over-quarter. As supply chain gets better and revenue continues to ramp, should we expect some incremental dollars to flow back into the OpEx lines over the next couple of quarters?

Michael J. Berry

Chief Financial Officer & Executive Vice President, NetApp, Inc.

Δ

Yeah. So thanks for your question. So, overall, we were down about \$20 million quarter-on-quarter total company. To your point, sales and marketing was down about \$7 million. There were three major movements in OpEx quarter-over-quarter. That was FX gave us about a \$10 million benefit because the stronger dollar means lower OpEx. Q1, David, we always have a reset of incentives, incentive pay as well as commissions, and that – part of that flowed through sales and marketing. And then in R&D, mostly you saw the addition of Instaclustr.

Also, keep in mind...

David Vogt

Analyst, UBS Securities LLC

[indiscernible] (00:37:16).

Michael J. Berry

Chief Financial Officer & Executive Vice President, NetApp, Inc.

...that marketing – one of the big variables there is just marketing spend program timing. Q1 is typically a lower program spend for marketing. So those are the three big movements. And as Meta asked as well, hey, we're looking hard at making sure that we're investing in growth. Candidly, sales and marketing will be one of those areas, especially as it looks to drive growth in cloud.

David Vogt

Analyst, UBS Securities LLC

Perfect. Thanks, Mike. Thanks again, guys.

Kris Newton
Vice President-Investor Relations, NetApp, Inc.

All right. Thanks, David. Next question.

Operator: The next question will come from Aaron Rakers with Wells Fargo. Please, go ahead.

Yeah. Thank you. This is [ph] Michael (00:37:53) on behalf of Aaron. How should we think about your recent price increases flowing through the model from a timing perspective? I guess, really what I'm trying to get at is, how much of your fiscal 2023 revenue growth can be attributed to those price increases? Thank you.

Michael J. Berry

Chief Financial Officer & Executive Vice President, NetApp, Inc.

Listen, we've implemented, as we have shared before, two price increases. And we are seeing our sales teams being disciplined to be able to capture the value of those price increases. The important thing to note is customers budget in dollars, they don't get incremental IT budget just because vendors raise prices. So I do not see the fact that our revenue is strong being tied to price increases.

I think customers spend and you got to go get your fair share or more than your fair share of their spend. And so, we'll continue to monitor how the supply base evolves, and we'll adjust pricing – if we need to take another action, we will do that at appropriate point in time. Right now, I don't see the need to do that.

Okay. Thank you.

Kris Newton

Vice President-Investor Relations, NetApp, Inc.

Thank you, [ph] Michael (00:39:06). Next question.

Operator: The next question will come from Rod Hall with Goldman Sachs. Please, go ahead.

Rod Hall

Analyst, Goldman Sachs & Co. LLC

Yeah. Hi. Thanks for the question. I wanted to dig into the Americas commercial revenue a little bit, just the trajectory there. What I see there is quarter-on-quarter deterioration and a little bit worse than normal seasonality to about 12%. The last couple of years, you were just below 8% quarter-on-quarter, and that's off of an April quarter that was just flat seasonally, so it was weak seasonally in April as well.

And then if I look at the year-over-year on that line, it was just under 7% year-over-year growth deteriorating from 10.5% last quarter and then about 20% the quarter before. So it looks like it's moderated a little bit. And I just wondered if you guys could maybe dig into what you think is happening there. Is there a demand fluctuation in that particular line? Or is there something else going on?

Michael J. Berry

Chief Financial Officer & Executive Vice President, NetApp, Inc.

Yeah. Hey, Rod. It's Mike. Thanks for the question. So the big driver there is -- and we'll go back to what we talked about last time, it's really supply chain in terms of how it impacts the geos on a quarterly basis. You did see nice growth in USPS, which was great. EMEA and APAC grew as well. So that was more really an issue of supply chain where we were able to place our product versus any change in demand on a quarter-on-quarter basis.

Rod Hall

Analyst, Goldman Sachs & Co. LLC

And Mike, can I just follow that up and ask, did you guys make a decision to allocate less to that particular group of customers? Or is there any – could you give us any more color on why maybe they got less supply than some of these other regions?

Michael J. Berry

Chief Financial Officer & Executive Vice President, NetApp, Inc.

Yeah. So it's a nuanced answer, Rod. And no, we didn't decide to do that. It depends on what availability we have, what customers are purchasing, when those purchase orders came in, linearity matters. So, hey, there's a lot that goes in there, but no, there was no outright decision or direction that way. It just was how it fell in the quarter.

Rod Hall

Analyst, Goldman Sachs & Co. LLC

Okay. All right. Thanks a lot. I appreciate it.

Michael J. Berry

Chief Financial Officer & Executive Vice President, NetApp, Inc.

Thank you.

Kris Newton

Vice President-Investor Relations, NetApp, Inc.

All right. Thanks, Rod. Next question.

Operator: The next question will come from Amit Daryanani with Evercore. Please go ahead.



Amit Daryanani

Analyst, Evercore ISI

Yes. Thanks for taking my question. I guess I have two as well. I'll ask them together. I guess, so, first off, on an organic basis on the top line, it looks like you're actually raising your revenue guide by about 150 basis points or so given the FX issues you have. I'd love to just understand what is driving that better organic performance? Is it end-demand trends that are better or share gain in kind of which buckets are you seeing it on? That will be really good to understand.

And then, secondly – and Mike, this could be for you, I think, but you beat Q1 by \$0.10. Your Q2 guide, I think, is about \$0.05 to \$0.06 that's ahead of the Street, but you're not raising your full year numbers really on an EPS basis. So, I guess, what are you seeing or not seeing that's not letting you flow the upside in the first half on the EPS line to the back half? Thank you.

George Kurian

Chief Executive Officer & Director, NetApp, Inc.

I'll take the demand one, and then Mike will cover the EPS. First of all, we're pleased with the book of business we saw in Q1. Our teams are engaged with our customers deeply across all of the segments and geographies. And as you see from our results, we had a really good balanced book of business with strength across all of the geographies.

I think with regard to the year ahead, listen, we are one quarter in. We feel really good about the progress. We are reiterating our guidance. Yes, you correctly note that we saw incremental FX headwinds from the time we guided. So by reiterating guidance today, it actually shows that we have confidence in our business through the course of the year.

I would say if you ask me what's sort of top of mind for me at the moment, it really is about having supply, and I wish I could just get to confidence on having all of the supply we need to meet demand, right? And I think that is the place we continue to do the work. We feel that it's stabilizing, but supply is still behind demand.

Michael J. Berry

Chief Financial Officer & Executive Vice President, NetApp, Inc.

Hey, Amit, on the EPS number, as you appropriately noted, we actually are raising the full year number when you take into account the incremental FX impact. And when you flow that through, I think that you're going to see that there is actually a slight raise to EPS as well, although albeit not as much as revenue. So, we feel – hey, we feel good about the year. We've talked several times about reiterating the EPS as well as the operating cash flow number in an uncertain time. So we feel good about that range.

As George said, hey, we'll see how the rest of the year goes. We'll take a look at it, but we are certainly very disciplined around our spending and targeted to make sure that we hit both profit and cash goals.

Kris Newton

Vice President-Investor Relations, NetApp, Inc.

All right. Thanks, Amit. Next question.

Operator: The next question will come from Matt Sheerin with Stifel. Please go ahead.

Δ



Corrected Transcript 24-Aug-2022

Matthew John Sheerin

Analyst, Stifel, Nicolaus & Co., Inc.

Yes. Thank you. It looks like your all-flash ARR growth rates slowed somewhat from last quarter. It was up 7% versus up 12% last guarter. Anything to read into that as far as trends and the transition to all-flash from customers? Or was it just up against tough comps, supply constraints, or other reasons? Thank you.

George Kurian

Chief Executive Officer & Director, NetApp, Inc.

The combination of some supply constraints and also we have an FX headwind to – on product revenue. I think given the percentage of our total book of business being all-flash, you would assume that FX would affect it the same as our total book of business, so substantial headwind. I also think, it's too early to comment, but at times like this in the past, we have seen customers choose to buy more economic configurations in certain cases. So we had a strong quarter in our hybrid flash segment, which is really targeting customers who have - want to buy the most cost-effective configuration. And so we'll continue to monitor that. It's one quarter in, so I wouldn't call that a trend yet.

Matthew John Sheerin

Analyst, Stifel, Nicolaus & Co., Inc.

Thank you.

Kris Newton

Vice President-Investor Relations, NetApp, Inc.

All right. Thanks, Matt. Next guestion.

Operator: The next question will come from Samik Chatterjee with JPMorgan. Please go ahead.

Angela Jin

Analyst, JPMorgan Securities LLC

Hi. This is Angela Jin on for Samik Chatterjee. I just wanted to dig into the comment you made about over 100% growth in ARR from AWS, Azure and Google Cloud combined. I'm guessing the majority of that contribution comes from ANF just given its scale right now, but - do you mind parsing through how each one is trending and where you're seeing the greatest traction and where you might see it going in the future?

Michael J. Berry

Chief Financial Officer & Executive Vice President, NetApp, Inc.

Hello, Angela, it's Mike. As we've talked about, ANF is the largest portion of CVS. All three of the products with the hyperscalers are performing well. We're not going to go into the trends individually. They're all at a different part of their stage in terms of go-to-market and product, but all three of them did well in the quarter relative to how they were. And yes, ANF continues to be the largest portion of that, and ANF performed quite well in the quarter.

Kris Newton

Vice President-Investor Relations, NetApp, Inc.

All right. Thanks, Angela. Next question.

Operator: The next question will come from Mehdi Hosseini with SIG. Please go ahead.



Mehdi Hosseini

Analyst, Susquehanna Financial Group LLLP

Yes. Two follow-ups. Within your cloud data services, how should I think about the current mix of cloud storage versus cloud op? And how would this mix change over the next four to six quarters? And I have a follow-up.

George Kurian

Chief Executive Officer & Director, NetApp, Inc.

In cloud storage, as we said, is 60%. And we think that the mix should stay relatively stable over the next several quarters.

Mehdi Hosseini

Analyst, Susquehanna Financial Group LLLP

Okay. Because I'm looking at your AFA, All-flash array commentary you mentioned and it seems like if I were to just take your fiscal year 2023 guide, the AFA growth would [ph] decelerate (00:47:31). FY 2022 AFA growth was 20%, this year tracking to low teen. And I was just trying to better understand if cloud data services will provide an uplift in addition to installed base that is upgrading.

George Kurian

Chief Executive Officer & Director, NetApp, Inc.

Listen, we solve customer challenges in multiple ways, right? I think, unlike some other players in the market, we can solve it through a cloud-based solution. We can solve it through a hybrid flash solution, as well as managed service offerings. So we're going to do what customers want and we're going to give them the full range of our portfolio.

I think our flash offerings are strong. We have certainly been affected by the macro. But as we have shared before, the vast majority of our cloud growth comes from outside our on-premises installed base. So most of those customers are not buying our AFA, they're buying new stuff.

Mehdi Hosseini

Analyst, Susquehanna Financial Group LLLP

Got it. Thank you. Thanks for the color.

Kris Newton

Vice President-Investor Relations, NetApp, Inc.

All right. Thanks Mehdi. Next question?


Operator: The next question will come from Krish Sankar with Cowen & Company. Please, go ahead.

Krish Sankar

Analyst, Cowen & Co. LLC

Yeah. Hi. Thanks for taking my question and congrats on the great result. I have two quick ones. First one for George. How much visibility do you have into FY 2023? Because typical lead time to storage products is about two to three months. But with FY guidance reiterated, is it safe to assume you're starting to have some visibility into the back half of FY 2023? So any color on the visibility would be helpful.

Q1 2023 Earnings Call



And then a quick one for Mike. Conversely, given the uncertain macro, especially heading into calendar 2023, how do you think about your operating leverage? I understand you have some ARR and subscriptions. But if product revenues are down, typical number, down 10% hypothetically, how do you think about margins and earnings in that environment, Mike? Thank you very much for taking my question.

George Kurian

Chief Executive Officer & Director, NetApp, Inc.

With regard to visibility, listen, we are engaged in conversations with customers. And as I said in my prepared remarks and the what we see within customers is, there are transformational projects that continue to receive the benefit of spending, right?

These could be digital business process enablement. It could be data and analytics to better understand and target the customer base. It could be cloud migrations and accelerated application deployment. Those are all getting funded, right? And we get to participate in all of those.

I think we have certainly more visibility into some of the larger accounts and spending plans, just because of the range of engagement we have with them, than maybe the smaller accounts, which are a smaller part of our total business.

With regard to what we see going on, it's steady demand. As we said, some of our clients are recovering from two years of COVID pandemic. So while they may not be as excited about what the next year holds, they're still recovering from two years of delayed spending.

And so these projects are moving forward. And so, we continue to work with our customers on their planning not only for this year, but also for the first half of next year, which comprises the finish of our fiscal year.

Michael J. Berry

Chief Financial Officer & Executive Vice President, NetApp, Inc.

And Krish, hey, on your last question, the way I would answer that is, we certainly look at different scenarios. You mentioned 10% down. No one on this call had said that that's what we think it would be. We've looked at our operating expenses, where we spend our money, where we would look to reallocate or reduce if we saw a different scenario than we're calling for the year.

Also, hey, keep in mind one important note, which is the majority of the gross profit is still being generated by support, which we feel very good about. And cloud continues to be a bigger part of that. Based on the midpoint of the guidance by the end of the year, cloud will be about a little over 10% of the revenue and that of gross profit as well. So that provides a nice buffer. So we're looking at all those things as we go into the year, nothing certainly that we would pull the trigger on unless we saw different scenarios rolling out. Hopefully...

Krish Sankar

Analyst, Cowen & Co. LLC

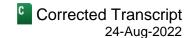
Thanks a lot, George. Thanks Mike. Yeah, that is super helpful. Thank you very much.

Kris Newton

Vice President-Investor Relations, NetApp, Inc.

All right. Thank you, Krish. Next question.

Q1 2023 Earnings Call



Operator: Your next question will come from Simon Leopold with Raymond James. Please go ahead.

Victor Chiu

Analyst, Raymond James & Associates, Inc.

Hi, guys. This is Victor Chiu in for Simon. I'm doing some back of the napkin math here, that the Public Cloud NRR of 151% this quarter seems to imply strong Public Cloud ARR contributions from new customer bookings in the quarter relative to renewal expansion contributions. Is that an accurate assumption? And if so, were there specific drivers behind that this guarter? And how should we think about this dynamic going forward if we assume NRR continues to trend down as it has over the last several quarters?

George Kurian

Chief Executive Officer & Director, NetApp, Inc.



Listen, we've said that dollar-based net retention rate would come down over time. I think we said we've kind of stabilized around 120%, but we feel really good about the book-of-business we're adding. It will bump around a bit.

New cohorts certainly are showing strong expansion trajectory, but I don't read anything particular into our bookof-business, right? I think we have really strong growth across the cloud portfolio, and we are acquiring a good new set of customers, especially with our hyperscaler routes to market. So there's plenty of opportunity ahead. We're going to continue to balance expansion with net new customer additions.

Victor Chiu

Analyst, Raymond James & Associates, Inc.



Okay. Okay. So – but is it right to think that baked into your kind of outlook that new bookings kind of play a bigger role? Is that kind of correct?

George Kurian



Chief Executive Officer & Director, NetApp, Inc.

I mean, listen, I think that as the installed base and cloud gets to be a bigger and bigger number, the amount of new additions, they are very strong, will naturally become a smaller part of the total business. So we're not – we don't feel badly about the new customer additions at all. It's just - it's the law of large numbers catching up with you.

Victor Chiu

Analyst, Raymond James & Associates, Inc.



Okay. Okay. Thank you.

Kris Newton



Vice President-Investor Relations, NetApp, Inc.

Thank you, Victor. Next question.

Operator: The next question will come from Nehal Chokshi with Northland Capital Markets. Please go ahead.

Nehal Chokshi

Analyst, Northland Securities, Inc.

Corrected Transcript 24-Aug-2022

Yeah. Thank you. Congrats on strong solid results and effectively the guidance raise here. George, you talked about some of your customer wins, and I believe this is one of the first times, if not the first time where you talked about [ph] data (00:54:32) ONTAP enabling better AI workload data management and being a key portion of these wins. Can you double click into that and talk about what's inherent in ONTAP that enables better AI workload data management?

George Kurian

Chief Executive Officer & Director, NetApp, Inc.

A

Yeah. First of all, it isn't the first time we have talked about Al. It's been a strong contributor to our business over many quarters now. We have three things that we're excited about. First is the technology underpinning Al works great on file-based data, image analysis, natural language processing. Those are all tied to analyzing files.

The second is AI requires high-performance training infrastructure to make the algorithm smart. And so high-performance file storage, we are the market leader without question in that part of the market. And I think over the last year, the third point I'll raise is, we have done really good work over the last few years with NVIDIA to build reference designs that combine their technology software vendors and our infrastructure. So I'm super excited about the opportunities ahead in that part of the market. And as you saw from my prepared remarks, we cannot only address it on-prem, but uniquely address it on the cloud as well.

Nehal Chokshi

Analyst, Northland Securities, Inc.

()

Great. Thank you very much.

Kris Newton

Δ

Vice President-Investor Relations, NetApp, Inc.

Thank you, Nehal. Next question.

Operator: Your next question will come from Steven Fox with Cross Research (sic) [Fox Advisors]. Please go ahead.

Steven B. Fox

Analyst, Fox Advisors LLC


Hi. It's Steve Fox from Fox Advisors. One quick question from me. Can you just talk about the hybrid storage rates a little bit more? It looks like they grew double digit year-over-year. I'm not sure the last when that happened. And it sounded like that mix was happening in the prior quarter as well. How much more do you think you have to deal with that negative mix shift in the product sales, especially since you're starting to see a loosening up of NAND and DRAM? Thanks.

George Kurian

Δ

Chief Executive Officer & Director, NetApp, Inc.

Listen, I don't see hybrid flash strength as a negative. I just think that we offer a broad range of capabilities for customers. In certain workloads, hybrid flash is obviously the right answer, because it gives you the combination of large amounts of capacity at a really cost-effective price point and with caching technology, the ability to generate good enough performance for those use cases. So, we actually feel like having cloud all-flash arrays, capacity flash arrays, and hybrid flash arrays, is the right answer for customers. And we do that not just in file and block, but also increasingly in object.



Steven	B. Fox	7
--------	--------	---

Analyst, Fox Advisors LLC

Q

Okay. Thank you.

Kris Newton

Vice President-Investor Relations, NetApp, Inc.

Д

Thank you, Steve. Next question.

Operator: The next question will come from Tim Long with Barclays. Please go ahead.

George Wang

Analyst, Barclays Investment Bank

Hey, guys. It's actually George Wang on behalf of Tim Long here. Congrats again on the quarter. So I have two questions. Firstly, just kind of honing on the CloudOps in terms of future tuck-in acquisitions and last time you guys talked about the pausing in the first half. Just given kind of a valuation has come in rapidly for the private market companies, is there any sort of shift in the strategy in terms of maybe kind of pick up some private kind of near-term?

А

George Kurian

Chief Executive Officer & Director, NetApp, Inc.

Listen, we are disciplined acquirers. We have done well with the start to the year. That doesn't mean that we don't have more work to do to integrate the acquisitions we've already completed, especially both CloudCheckr and Instaclustr, right? So we're deeply involved in doing that work. That work should be wrapped up soon, right, at least the preponderant majority of that work. And we continue to monitor the landscape. We won't rule out doing things that they are massively advantaged, but we're also just trying to be balanced, disciplined acquirers so that we can make sure that the acquisitions we already have done are off to strong starts.

George Wang

Analyst, Barclays Investment Bank

Great. So my follow-up is, just if you can unpack on the billings and the deferred rev both [indiscernible] (00:58:58). So when I look at the billings, so it decelerated by 3%, but that's probably the kind of FX you guys mentioned also from maybe some seasonality, some tough compare versus quarter last year. But it's good to see deferred rev actually accelerated. So maybe you can unpack it a little bit, maybe talk about any update you saw from kind of software support renewal front?

A

Michael J. Berry

Chief Financial Officer & Executive Vice President, NetApp, Inc.

Sure, George. So, hey, a couple answers to that. So thanks for asking about billings. So keep in mind that it was 13% this quarter, about 18% on a constant currency basis. So it actually did accelerate quarter-over-quarter. I believe that was 16% last quarter. If I missed that, I apologize.

What drove the billings growth mostly in Q4 of last year was, as you know, it's revenue plus change in deferred. Most of that growth was from support. We had a very good support quarter in Q4. You saw that in the deferred revenue results.

Corrected Transcript 24-Aug-2022

This quarter, it was nice. Support did well again, but really, it was cloud that drove a good bit of the billings growth. So the 13% as reported, cloud was about 7.5% of that. So it was a big driver.

And a lot of that was what George talked about, us getting our feet under us again around CloudOps because that's where you'll end up doing subscription arrangements. So that is to compare on billings. Again, keep in mind, on an FX-adjusted basis, really strong billings quarter.

George Wang Analyst, Barclays Investment Bank	Q
Okay, great. Thanks.	
Michael J. Berry Chief Financial Officer & Executive Vice President, NetApp, Inc.	A
Thank you.	
Kris Newton Vice President-Investor Relations, NetApp, Inc.	A
Thanks, George. Next question.	
Operator: The next question will come from Wamsi Mohan with Bank of Am	erica. Please, go ahead.
Wamsi Mohan Analyst, Both Securities, Inc.	Q

Yes. Thank you. On the Public Cloud ARR, can you just parse through what was organic versus inorganic in the quarter? And last quarter, you had noted that you were expecting the trajectory to accelerate as you go through the course of the year. Is that still your view?

Or do you expect that you sort of turned it around a little bit faster than you thought and that trajectory sort of maybe doesn't really accelerate from here? And I have a quick follow-up on gross margins.

Michael J. Berry Chief Financial Officer & Executive Vice President, NetApp, Inc.

Sure. So, hey, Wamsi, thanks for the question. So let's go through the ARR results in the quarter. So as we

expected, Instaclustr came in right around \$34 million, \$35 million. And as we talked about, we expected to see good growth through the year, a little bit of acceleration in the second half. That's still where we are.

So organic, I'm going to define that as everything except for Instaclustr because we had CloudCheckr in Q4, grew by \$45 million and then Instaclustr was about \$34 million to \$35 million. That gets you to the \$585 million.

That's about a 9% growth quarter-on-quarter. We would expect Q2 to be, call it, between 10% and 11% growth on the \$584 million and then the second half, right around 11%. So a little bit more, not much. It's certainly nowhere near - well, maybe it's an old hockey stick where they weren't curved at all.

But – so a little bit of growth but not much, and that gets us to about the \$800 million midpoint. So we feel really good about the rest of the year and how we need to grow that on a quarter-on-quarter basis.

Corrected Transcript 24-Aug-2022

Wamsi Mohan

Analyst, BofA Securities, Inc.

Okay. That's really helpful color, Mike. And then on gross margin, your fiscal 2Q gross margin guide, it's roughly flat quarter-on-quarter, but you are getting significant positive revenue leverage and 5% sequential at the midpoint.

You got a positive mix from federal potentially. So what would you say are some of the key offsets outside of FX? Or do you see the opportunity to potentially deliver some upside to those gross margin numbers? Thank you.

Michael J. Berry

Chief Financial Officer & Executive Vice President, NetApp, Inc.

Yeah. So thanks for the question. The big mover there is at that kind of quarter-on-quarter basis, keep in mind, hey, the USPS had a really good Q1. That's much more of a programmatic spend now versus a big bump that you used to see in Q2.

We expect premiums to continue to be relatively consistent. And then while, again, we expect the memory prices to help, that's really a second half of the year, because we have to work through some of the inventory that we very appropriately put on the balance sheet before.

So we feel good about that number. We'll see. And here's a big thing, mix really matters on gross margin, not only within the product, but also within those products in terms of entry level versus some of the higher ones. So there's a lot of moving parts. We feel good about it. Again, we expect the second half to see that product margin increase as we go through the year.

Wamsi Mohan

Analyst, BofA Securities, Inc.

Thank you so much.

Kris Newton
Vice President-Investor Relations, NetApp, Inc.

Thank you, Wamsi. Next question?

Operator: The last question will come from Jason Ader with William Blair. Please go ahead.

Jason Ader

Analyst, William Blair & Co. LLC


Yeah, thanks. Thanks for squeezing me in. I guess, George, I wanted to ask you about the environment that we're in right now in terms of whether it's had an impact on demand for Spot relative to the last couple of years. Like have you seen any acceleration in interest? Maybe it's not actual ARR yet, but it's pipeline. It's just – I know that a lot of customers are scrutinizing cloud costs right now. And it seems like Spot is really a perfect type of tool for them in this type of climate.

George Kurian

Chief Executive Officer & Director, NetApp, Inc.

Yeah. Clearly, the Spot portfolio, which helps with both resource constraints in terms of talent with automation as well as the raw cost of cloud spend and kind of keeping track of where you're spending in the cloud is perfectly set

Q1 2023 Earnings Call



up for this environment. We are off to a good start to the year with our Spot portfolio. We intend to widen and broaden customer engagement in line with the pattern that you just appropriately identified.

Jason Ader

Analyst, William Blair & Co. LLC

Okay. So I guess is that – does that mean that you have seen an acceleration in interest? I guess, I didn't catch the [indiscernible] (01:05:18).

George Kurian

Chief Executive Officer & Director, NetApp, Inc.

Listen, customers are appropriately scrutinizing their cloud spend. And I think as they begin to understand that we have a toolset to help with them, we're seeing good proof-of-concepts, good trials going on in the Spot portfolio.

Jason Ader

Analyst, William Blair & Co. LLC

Okay. All right. Thank you.

Kris Newton

Vice President-Investor Relations, NetApp, Inc.

All right. I'll turn it back over to George.


George Kurian

Chief Executive Officer & Director, NetApp, Inc.

Thanks, Kris. In summary, Q1 was a great start to the year, setting company records for Q1 billings, revenue, gross margin dollars, operating income and EPS. Despite the uncertain macro, the enterprise spending environment has remained steady, driven by priority investments in digital and cloud transformation.

Our ability to address the challenges created by these initiatives with a broad portfolio drives our growing relevance with organizations globally. We will continue to maintain our focus on our top priority, while driving disciplined execution and operational management to deliver increasing shareholder value. Thank you.

Operator: The conference has now concluded. Thank you for attending today's presentation. You may now disconnect.



Disclaimer

The information herein is based on sources we believe to be reliable but is not guaranteed by us and does not purport to be a complete or error-free statement or summary of the available data. As such, we do not warrant, endorse or guarantee the completeness, accuracy, integrity, or timeliness of the information. You must evaluate, and bear all risks associated with, the use of any information provided hereunder, including any reliance on the accuracy, completeness, safety or usefulness of such information. This information is not intended to be used as the primary basis of investment decisions. It should not be construed as advice designed to meet the particular investment needs of any investor. This report is published solely for information purposes, and is not to be construed as financial or other advice or as an offer to sell or the solicitation of an offer to buy any security in any state where such an offer or solicitation would be illegal. Any information expressed herein on this date is subject to change without notice. Any opinions or assertions contained in this information do not represent the opinions or beliefs of FactSet CallStreet, LLC, FactSet CallStreet, LLC, or one or more of its employees, including the writer of this report, may have a position in any of the securities discussed herein.

THE INFORMATION PROVIDED TO YOU HEREUNDER IS PROVIDED "AS IS," AND TO THE MAXIMUM EXTENT PERMITTED BY APPLICABLE LAW, FactSet Calistreet, LLC AND ITS LICENSORS, BUSINESS ASSOCIATES AND SUPPLIERS DISCLAIM ALL WARRANTIES WITH RESPECT TO THE SAME, EXPRESS, IMPLIED AND STATUTORY, INCLUDING WITHOUT LIMITATION ANY IMPLIED WARRANTIES OF MERCHANTABILITY, FITNESS FOR A PARTICULAR PURPOSE, ACCURACY, COMPLETENESS, AND NON-INFRINGEMENT. TO THE MAXIMUM EXTENT PERMITTED BY APPLICABLE LAW, NEITHER FACTSET CALLSTREET, LLC NOR ITS OFFICERS, MEMBERS, DIRECTORS, PARTNERS, AFFILIATES, BUSINESS ASSOCIATES, LICENSORS OR SUPPLIERS WILL BE LIABLE FOR ANY INDIRECT, INCIDENTAL, SPECIAL, CONSEQUENTIAL OR PUNITIVE DAMAGES, INCLUDING WITHOUT LIMITATION DAMAGES FOR LOST PROFITS OR REVENUES, GOODWILL, WORK STOPPAGE, SECURITY BREACHES, VIRUSES, COMPUTER FAILURE OR MALFUNCTION, USE, DATA OR OTHER INTANGIBLE LOSSES OR COMMERCIAL DAMAGES, EVEN IF ANY OF SUCH PARTIES IS ADVISED OF THE POSSIBILITY OF SUCH LOSSES, ARISING UNDER OR IN CONNECTION WITH THE INFORMATION PROVIDED HEREIN OR ANY OTHER SUBJECT MATTER HEREOF.

The contents and appearance of this report are Copyrighted FactSet CallStreet, LLC 2022 CallStreet and FactSet CallStreet, LLC are trademarks and service marks of FactSet CallStreet, LLC. All other trademarks mentioned are trademarks of their respective companies. All rights reserved.